Evacuation Under Fire!



Joshua Weil, MD Assistant Physician-in-Chief, Hospital Operations Department of Emergency Medicine

Photo courtesy ABC 7 News

Disclosures

I wish I had taken this photo!

Objectives for today:

- Understand potential limitations of hospital disaster/evacuation plans and the importance of drills
- 2) Increase knowledge of the steps required for hospital recovery and repopulation after a disaster
- 3) Improve personal preparedness at home and at work so that you will be able to more fully contribute to your own disaster Photo by Tim Carl



A typical night shift at Kaiser Santa Rosa Emergency?



When is it a disaster?


-

Fire approaches hospital by Jitesh Vasadia

Get out! Get out! Get out!



Roll the film clip!

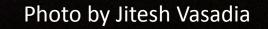


The 2 am Command Center:

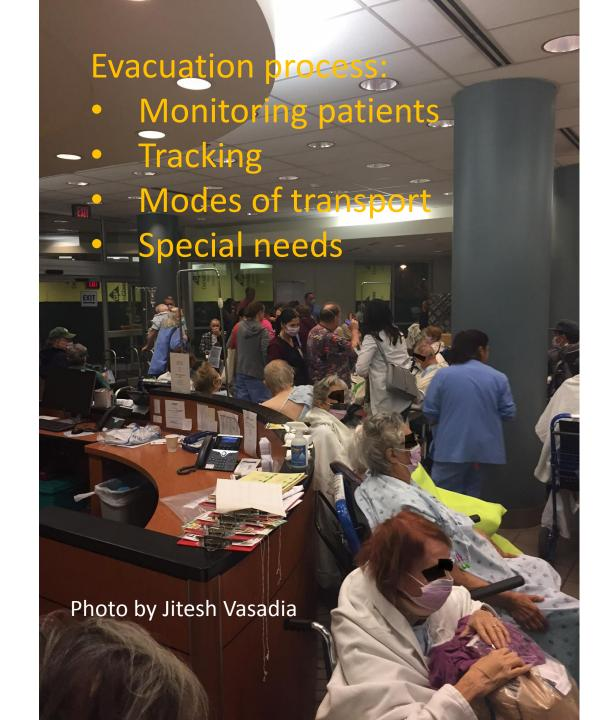
- Who do have to assume roles?
- Where are you plans?
- Who's in the hospital?
- How/what do you communicate?

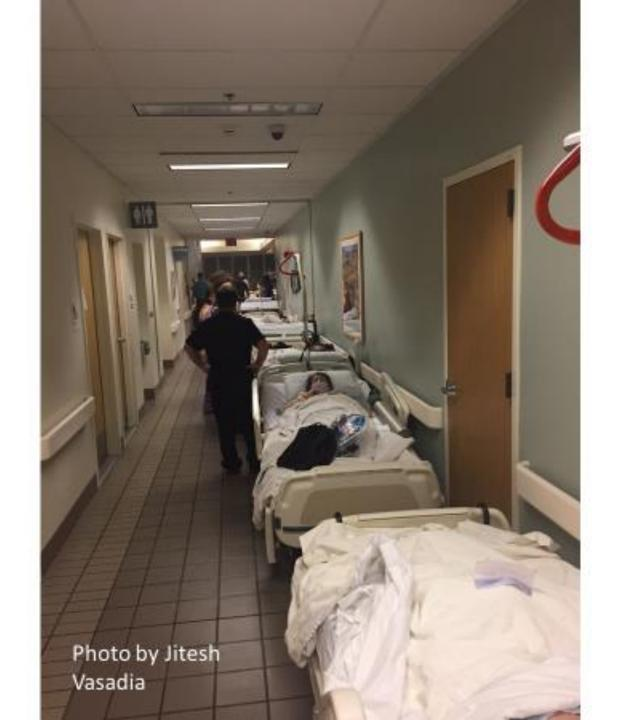
Decision to evacuate:

- Who are your patients?
- Elevators and equipment?
- Staged evacuation?



當時





Transportation:

- Where will you send patients?
- Who goes with them?
- What equipment?
- Communication
- Escort

View from patient window by Wes McBride

Now what?

Photo by Jitesh Vasadia

Recover your community

Recover your hospital



Trailer park adjacent to hospital by Rob Nied


Preparedness at home and at work



A few words about....Insurance



To kaiser Permanente Santa Rosa: Thank you so much for your Service to community and getting everyone to safety during this Crisis. We know that many of you did this despite having some of your own homes + families in Danger. We are so grateful for your Courage and Sacrifice - We will never Graet it. Santa Rosa.



Every story deserves a happy ending!